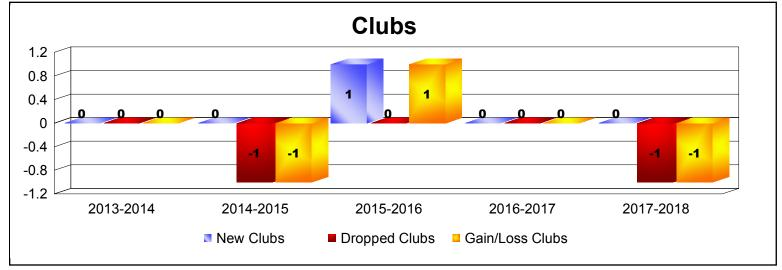
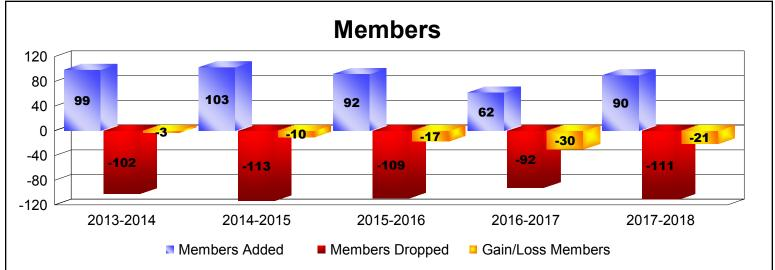
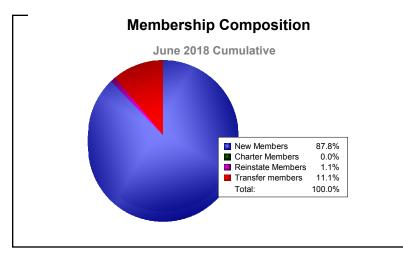
District 6 C

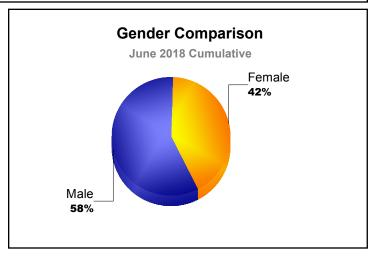
As of June 2018 Cumulative

Year	New Clubs	Dropped Clubs	Gain/ Loss Clubs	New Members	Charter Members	Reinstate Members	Transfer Members	Total Member Added	Total Members Dropped	Gain/ Loss Members
2013-2014	0	0	0	93	0	2	4	99	-102	-3
2014-2015	0	-1	-1	98	0	2	3	103	-113	-10
2015-2016	1	0	1	61	23	2	6	92	-109	-17
2016-2017	0	0	0	57	0	4	1	62	-92	-30
2017-2018	0	-1	-1	79	0	1	10	90	-111	-21
Average	0	0	0	78	5	2	5	89	-105	-16









MBR0065 Page 1 of 1 8/27/2018 9:26:50AM